plantronics

LEARN MORE

BackBeat™ 903+ Bluetooth® Headphones

TAKE A GOOD LOOK

CALL BUTTON

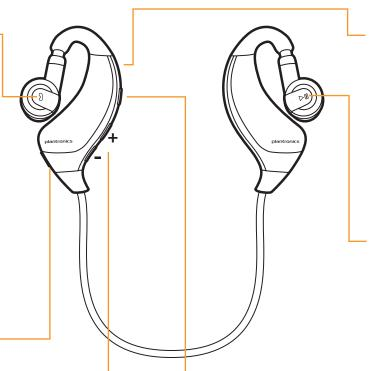
- Take a call or end it (1 tap)
- **Redial** (2 taps)
- Initiate phone's voice-dialing (2-second press until tone is heard)
- Reconnect lost Bluetooth connection
 (1 tap if the headphones don't automatically reconnect)
- Cancel missed call LED (1 tap)
- Reject a call (2-second press)
- Transfer call to/from phone (during call, 2-second press)
- Enable/disable Online Indicator (while powered on, 2-second press Call and Volume Up buttons)

MICRO USB CHARGING PORT

- Use with the AC wall charger: 1 hour before first use 3 hours (100% charge)
- · Do not use headphones while charging

VOLUME/TRACKING BUTTONS

- Volume Up/Down (1 tap per level change)
- Track Forward/Back (2-second press per track change)
- Enable/Disable OpenMic[™] (3-second press Call and Volume Down buttons)



LED

- **Charging** (solid red)
- Fully charged (brief solid blue flash)
- Low battery (2 red flashes every 15 minutes)
- On a call (blue flash every 2 seconds)
- **Missed call** (3 purple flashes repeating for 5 minutes or until cancelled)
- Pairing mode (repeating red/blue flashes)

MUSIC BUTTON

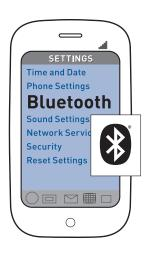
- Play/Pause (1 tap)
- **Bass Boost** (2-second press)
- Mute Music or Call (1 tap)
- Use OpenMic[™] to pause music and activate mic (1 tap)

POWER/PAIRING BUTTON

- On/Off (2-second press to turn on, 4-second press to turn off)
- Activate pairing mode after initial set up (press until red/blue LED flashes)
- Check battery level (1 tap)

Be safe! Please read the safety guide before using your new headphones.

CONNECT TO YOUR PHONE



Pairing is a one-time process unless your phone loses the connection or you want to pair to a new phone.

1. READY

Activate the Bluetooth feature on your device, then get it to add / search for / discover new Bluetooth devices.

Phones have different menus to select from:

iPhone: Settings > General >
Bluetooth > On
(starts the search for devices)

BlackBerry® smartphone:

Settings/options > Bluetooth: On > Search for devices

VIDEO TUTORIAL IN USA:

www.plantronics.com/pairing



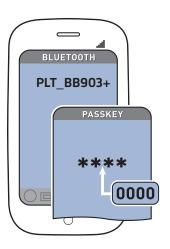
2. SET

First time, right out of the box:

With headphones turned off, activate Bluetooth pairing mode by pressing Power/Pairing button on. The LED flashes red/blue to indicate pairing mode.

Pairing new phone/reconnecting original:

With headphones turned off, press Power/Pairing button until the LED flashes red/blue.



3. CONNECT

Select "PLT_BB903+" from the list of Bluetooth devices shown on your device.

If device asks for a passcode, enter four zeros (0000). You may see **** on screen.

Some devices also ask to confirm connection after pairing.

The headphone's LED will stop flashing red/blue once successfully paired/connected.

You can now make a call using your device's keypad or voice-dialing feature.

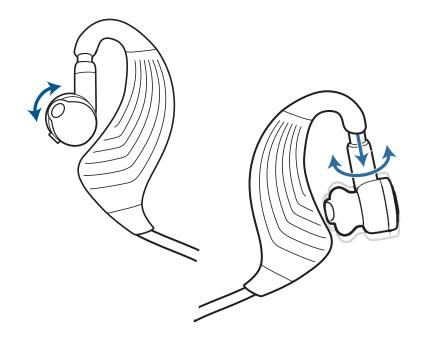
ADJUST THE FIT

For the best sound performance and a secure, comfortable fit, be sure to adjust the headphones to rest gently in your ear and drape around the back of your neck.



- 2. Guide one earpiece behind your ear and secure the eartip inside your ear using the telescoping/swivel adjustments.
- 3. Repeat step 2 with the other earpiece and continue to adjust the fit in each ear until both eartips rest comfortably and securely in your ears.





LISTEN TO THE VOICE

These headphones whisper various status alerts when you power on/off, run low on listening time, or lose/reconnect the Bluetooth connection to your phone.

Listening Time: (7 hrs, 6 hrs, 5 hrs, 4 hrs, 3 hrs, 2 hrs, 1 hr) Battery Low When you have approximately 30 minutes left before the battery must be recharged Recharge Battery When you have approximately 10 minutes left before the battery must be recharged Connected After pressing the Power button to turn on power or to reconnect a dropped Bluetooth connection Incoming Call As an incoming call rings to your phone Track Forward/Back After 2-second press of either track forward + or track backward - button Mute On After tapping the Music button during a call When on mute during a call, after tapping the Music button When the phone loses the Bluetooth connection with the headphones	WHAT YOU'LL HEAR	WHEN YOU'LL HEAR IT
Recharge Battery When you have approximately 10 minutes left before the battery must be recharged Connected After pressing the Power button to turn on power or to reconnect a dropped Bluetooth connection Incoming Call As an incoming call rings to your phone Track Forward/Back After 2-second press of either track forward + or track backward - button Mute On After tapping the Music button during a call Mute Off When on mute during a call, after tapping the Music button Lost Connection When the phone loses the Bluetooth connection with	-	•
Connected After pressing the Power button to turn on power or to reconnect a dropped Bluetooth connection Incoming Call As an incoming call rings to your phone Track Forward/Back After 2-second press of either track forward + or track backward - button Mute On After tapping the Music button during a call When on mute during a call, after tapping the Music button Lost Connection When the phone loses the Bluetooth connection with	Battery Low	, , , , , , , , , , , , , , , , , , , ,
reconnect a dropped Bluetooth connection Incoming Call As an incoming call rings to your phone Track Forward/Back After 2-second press of either track forward + or track backward - button Mute On After tapping the Music button during a call When on mute during a call, after tapping the Music button Lost Connection When the phone loses the Bluetooth connection with	Recharge Battery	, , , , , , , , , , , , , , , , , , , ,
Track Forward/Back After 2-second press of either track forward + or track backward - button Mute On After tapping the Music button during a call When on mute during a call, after tapping the Music button Lost Connection When the phone loses the Bluetooth connection with	Connected	· · · · · · · · · · · · · · · · · · ·
 backward - button Mute On After tapping the Music button during a call Mute Off When on mute during a call, after tapping the Music button Lost Connection When the phone loses the Bluetooth connection with 	Incoming Call	As an incoming call rings to your phone
Mute Off When on mute during a call, after tapping the Music button Lost Connection When the phone loses the Bluetooth connection with	Track Forward/Back	•
button Lost Connection When the phone loses the Bluetooth connection with	Mute On	After tapping the Music button during a call
·	Mute Off	3 11 3
	Lost Connection	•

TIPS

Make Calls With Voice Dialing:

Your headphones can work with your phone's voice dialing feature. Press the Call button for 2 seconds and listen for the low tone. Your phone may prompt you by saying something like "Name Please." Check your phone's documentation for details.

Hear What's Going On Around You:

Your headphones use the OpenMic[™] feature to pause the music when you want to hear your surroundings or have a quick chat with someone nearby. To use this feature, tap the Music button once, then tap it again when you are finished and want to resume music play.

To disable this feature, press the Call and Volume Down buttons for 3 seconds (you will hear a low-high-low set of tones). To re-enable it, press the Call and Volume Down buttons for 3 seconds (you will hear a high-low-high set of tones).

Check the Battery Level:

If you are on a call or listening to music and hear 3 high tones then you have under 10 minutes of listening time remaining.

At other times, you can check the battery level by tapping the Power button. The headphones will say how many hours of useage remain.

The LED also flashes red to show the battery level.

1 flash = more than 2/3 full 2 flashes = 1/3 - 2/3 full 3 flashes = less than 1/3 full

Stay Near Your Device:

Bluetooth has a working "range" of up to 33 feet between the device and headphones before audio degrades and the connection is lost. For best audio reception, keep your device on the left side of your body.

Know How to Reconnect:

Your headphones try to reconnect a lost Bluetooth connection. If they can't, then tap the Call button once or manually reconnect via the device's Bluetooth menu.

SPECIFICATIONS

Standby TimeUp to 7 daysOperating Distance (Range)Up to 33 feet from deviceHeadphones Weight34 gramsHeadphones DimensionsL x W x H = 330 mm x 20 mm (at widest point of earpiece) x 57 mmCharge ConnectorMicro USB chargingBattery TypeRechargeable, non-replaceable Lithium ion polymerCharge Time (Maximum)3 hoursPower Requirements5V DC - 180 mABluetooth Version2.1 + Enhanced Data Rate (EDR) and eSCO data packet transferBluetooth ProfilesSupports Advanced Audio Distribution (A2DP), Audio/Video Remote Control (AVRCP), Hands-free (HFP) v1.5 and Headset (HSP) v1.1Operating, Storage and Charging Temperature32°F - 104°F (0°C - 40°C)	Talk/Listening Time	Up to 7 hours
Headphones Weight34 gramsHeadphones DimensionsL x W x H = 330 mm x 20 mm (at widest point of earpiece) x 57 mmCharge ConnectorMicro USB chargingBattery TypeRechargeable, non-replaceable Lithium ion polymerCharge Time (Maximum)3 hoursPower Requirements5V DC - 180 mABluetooth Version2.1 + Enhanced Data Rate (EDR) and eSCO data packet transferBluetooth ProfilesSupports Advanced Audio Distribution (A2DP), Audio/Video Remote Control (AVRCP), Hands-free (HFP) v1.5 and Headset (HSP) v1.1Operating, Storage and32°F - 104°F (0°C - 40°C)	Standby Time	Up to 7 days
Headphones Dimensions L x W x H = 330 mm x 20 mm (at widest point of earpiece) x 57 mm Charge Connector Micro USB charging Battery Type Rechargeable, non-replaceable Lithium ion polymer Charge Time (Maximum) 3 hours Power Requirements 5V DC – 180 mA Bluetooth Version 2.1 + Enhanced Data Rate (EDR) and eSCO data packet transfer Bluetooth Profiles Supports Advanced Audio Distribution (A2DP), Audio/Video Remote Control (AVRCP), Hands-free (HFP) v1.5 and Headset (HSP) v1.1 Operating, Storage and 32°F - 104°F (0°C - 40°C)	Operating Distance (Range)	Up to 33 feet from device
Charge Connector Micro USB charging Battery Type Rechargeable, non-replaceable Lithium ion polymer Charge Time (Maximum) 3 hours Power Requirements 5V DC – 180 mA Bluetooth Version 2.1 + Enhanced Data Rate (EDR) and eSCO data packet transfer Bluetooth Profiles Supports Advanced Audio Distribution (A2DP), Audio/Video Remote Control (AVRCP), Hands-free (HFP) v1.5 and Headset (HSP) v1.1 Operating, Storage and 32°F - 104°F (0°C - 40°C)	Headphones Weight	34 grams
Battery Type Rechargeable, non-replaceable Lithium ion polymer Charge Time (Maximum) 3 hours Power Requirements 5V DC – 180 mA Bluetooth Version 2.1 + Enhanced Data Rate (EDR) and eSCO data packet transfer Bluetooth Profiles Supports Advanced Audio Distribution (A2DP), Audio/Video Remote Control (AVRCP), Hands-free (HFP) v1.5 and Headset (HSP) v1.1 Operating, Storage and 32°F - 104°F (0°C - 40°C)	Headphones Dimensions	· ·
Charge Time (Maximum) 3 hours 5 V DC – 180 mA Bluetooth Version 2.1 + Enhanced Data Rate (EDR) and eSCO data packet transfer Bluetooth Profiles Supports Advanced Audio Distribution (A2DP), Audio/Video Remote Control (AVRCP), Hands-free (HFP) v1.5 and Headset (HSP) v1.1 Operating, Storage and 32°F - 104°F (0°C - 40°C)	Charge Connector	Micro USB charging
Power Requirements 5V DC – 180 mA 2.1 + Enhanced Data Rate (EDR) and eSCO data packet transfer Bluetooth Profiles Supports Advanced Audio Distribution (A2DP), Audio/Video Remote Control (AVRCP), Hands-free (HFP) v1.5 and Headset (HSP) v1.1 Operating, Storage and 32°F - 104°F (0°C - 40°C)	Battery Type	Rechargeable, non-replaceable Lithium ion polymer
Bluetooth Version 2.1 + Enhanced Data Rate (EDR) and eSCO data packet transfer Bluetooth Profiles Supports Advanced Audio Distribution (A2DP), Audio/Video Remote Control (AVRCP), Hands-free (HFP) v1.5 and Headset (HSP) v1.1 Operating, Storage and 32°F - 104°F (0°C - 40°C)	Charge Time (Maximum)	3 hours
Bluetooth Profiles Supports Advanced Audio Distribution (A2DP), Audio/ Video Remote Control (AVRCP), Hands-free (HFP) v1.5 and Headset (HSP) v1.1 Operating, Storage and 32°F - 104°F (0°C - 40°C)	Power Requirements	5V DC – 180 mA
Video Remote Control (AVRCP), Hands-free (HFP) v1.5 and Headset (HSP) v1.1 Operating, Storage and 32°F - 104°F (0°C - 40°C)	Bluetooth Version	, ,
	Bluetooth Profiles	Video Remote Control (AVRCP), Hands-free (HFP) v1.5
		32°F - 104°F (0°C - 40°C)

NEED MORE HELP?

24-hour support in USA:

1-866-363-BLUE (2583)

1-year limited warranty details:

www.plantronics.com/warranty

© 2010 Plantronics, Inc. All Rights Reserved. Plantronics, BackBeat and OpenMic are trademarks or registered trademarks of Plantronics, Inc. Bluetooth is a registered trademark of Bluetooth SIG, Inc. and any use by Plantronics is under license. iPhone is a trademark of Apple, Inc., registered in the U.S. and other countries. Blackberry is the property of Research In Motion Limited and is registered and/or used in the U.S. and countries around the world. All other trademarks are the property of their respective owners. Patents US D619561; China ZL200930192537.2; EM 001142582-002; Taiwan D135150; Patents Pending AM84445-01 (08/10)





